

Girl Scout and Caregiver Dashboard

Your Digital Cookie Dashboard has information that helps you support your Girl Scouts in her Digital Cookie sales.

There may be up to nine tabs on your dashboard.



Home

<u>Badges</u>

<u>Learning</u>

Site Setup

Customers

Orders

My Rewards

My Cookies

Cheers

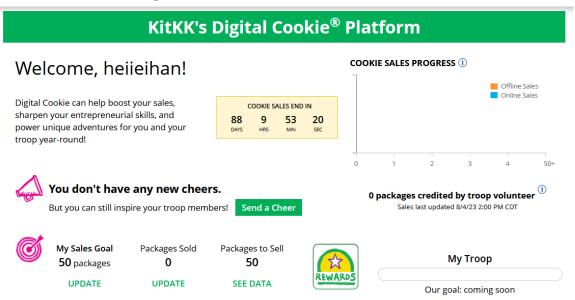
Home

The dashboard has seven sections.

- 1. Cookie Sales Progress and Cheers
- 2. My Cookie Site
- 3. Orders to Deliver In Person
- 4. Learning
- 5. From your Council
- 6. Online Sales and Marketing



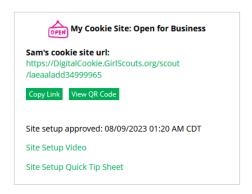
1. Cookie Sales Progress and Cheers



Track your cookie sales and how your troop is doing towards their goal. You can update your goal and enter offline sales all from your dashboard.

You will also be notified from your dashboard if you have a new Cheer or easily send a Cheer to another Girl Scout in your troop right from your dashboard.

2. My Cookie Site



Once your site is set up, you can copy your site's URL or download a QR code to share with customers. If you have not set up your site, you can use the link to help you. You can also view the Site Setup Tip Sheet for support.



3. Orders to Deliver In Person




In this section you can see if you have orders to be approved or delivered.

4. Learning



This section will let you know when you have completed a cookie pin or badge. Once you have completed the steps on the Badges page, the pin or badge you have completed will be colored in, as show on the right.

5. From Your Council

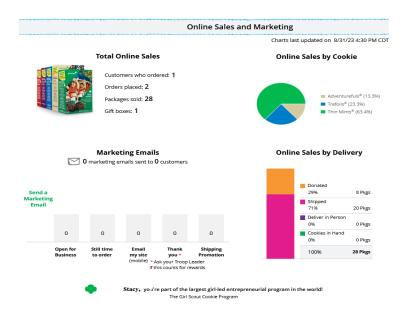


Your council may choose to write a note of encouragement that you will be able to read here.



6. Online Sales and Marketing

Monitor your cookie business by viewing your total sales as well as a breakdown of sales by cookies and delivery options. You can also see how many marketing emails you have sent to customers.



Badges

This page displays the Cookie Entrepreneur Family Pins, and the Cookie Business badges appropriate to your Girl Scout's level. For more information see the "Cookie Entrepreneur Pins/Badges" tip sheet.

Learning

This page has games, videos, and other cookie program exercises tailored to the Girl Scout's age level.

Site Setup

Use this page to set up your cookie site. For support on how to set it up, view the "Site Setup" tip sheet.

Customers

Connect with customers on this page by adding new friends and family, send emails, and monitor their orders.

Orders

View all orders placed on your cookies site. For details on the delivered orders section, view the "Order Received In-person Delivery" tip sheet.



My Rewards

If your council has this functionality, Girl Scouts will be able to see the rewards they can earn and make selections once they get to that level. For details on how to make the selections, view the My Rewards tip sheet.

My Cookies

This page has three different sections depending on your council's type of sale and selections.

- **Initial Order:** place your cookie order directly in Digital Cookie to send automatically to the baker's system that your troop cookie volunteer uses to manage the sale.
- **Cookie Inventory:** monitor your cookie inventory throughout the sale, to keep track when you need to order additional cookies for orders from your troop cookie volunteer.
- **Financials:** monitor the financial piece of the cookie business to see if any money is due to the troop cookie volunteer.
- **Delivery Settinges:** this section you can turn off/on cookie varieties as well as the in-person delivery option for customers.

For more details, view the relevant My Cookies tip sheets.

Cheers

Send words of encouragement to other Girl Scouts in your troop and view any Cheers you may have received from customers, your troop volunteer, or other Girl Scouts from your troop.